

FIRST QUARTER REPORT

JANUARY TO MARCH 2025

Name of the company

Maldives Tourism Development Corporation Plc

Registered Address

First Floor, G. Fathuruvehi Buruzu Magu, Male' 20124 Republic of Maldives

Contact Details

Phone: + 960 334 7766

Email: info@mtdc.com.mv URL: www.mtdc.mv

Company Registration Number

C - 280/2006

Legal Form

Public Limited Liability Company, Incorporated in Maldives at the Ministry of Economic Development under the Company Law no. 10/96.

Stock Exchange listing

Ordinary Shares listed on the Maldives Stock Exchange.

This is the first quarter report of Maldives Tourism Development Corporation Pc for the year 2025. This report has been prepared in compliance with the Capital Market Development Authority's minimum criteria for periodic reporting requirements for listed entities.

This report includes events for the period from 1st January 2025 to 31st March 2025. This report was published on 21st May 2025.

BOARD OF DIRECTORS As of 31st MARCH 2025

Note: During the 1st Quarter of 2025, there was no change in the board



Mr. Abdulla Faiz
Chairman
Independent
/ Non -Executive Director
From 6th February 2019



Mr. Ahmed Niyaz
Managing Director
Executive Director
From 28th November 2023



Mr. Hussain Haneef
Deputy Managing Director

Executive Director



Independent
/ Non -Executive Director
From 26th December 2023



Independent / Non -Executive Director From 30th June 2019



Independent / Non -Executive Director From 9th June 2022



Independent / Non -Executive Director From 9th June 2022



Independent / Non -Executive Director From 2nd March 2023



Independent / Non -Executive Director From 21st July 2024

BOARD COMMITTEES

AUDIT & RISK MANAGEMENT

Name	Postition	Representation
Mr. Ibrahim Latheef	Director (from 7th August 2024)	Non-Executive
Ms. Aishath Leeza	Director (from 7 th August 2024)	Non-Executive
Ms. Aminath Azlifa	Director (from 7th August 2024)	Non-Executive
Mr. Ibrahim Bassam Saeed	Director (from 7 th August 2024)	Non-Executive

NOMINATION AND REMUNERATION

Name	Postition	Representation
Ms. Aminath Azlifa	Director (from 7th August 2024)	Non-Executive
Ms. Aishath Leeza	Director (from 7th August 2024)	Non-Executive
Ms. Asamy Rushdy	Director (from 7th August 2024)	Non-Executive
Ms. Minna Rasheed	Director - From 7th August 2024)	Non-Executive
Mr. Ibrahim Bassam Saeed	Director (from 15th August 2024)	Non-Executive

CORPORATE GOVERNANCE AND COMPLIANCE

Name	Postition	Representation
Ms. Asamy Rushdy	Director (from 7th August 2024)	Non-Executive
Mr. Ibrahim Latheef	Director (from 7th August 2024)	Non-Executive
Ms. Minna Rasheed	Director (from 7th August 2024)	Non-Executive
Mr. Ibrahim Bassam Saeed	Director (from 7th August 2024)	Non-Executive

COMPANY SECRETARY

Mariyam Leena Ali

APPOINTED AUDITORS OF THE COMPANY

Ernst & Young

DETAILS OF ANY SUBSIDIARY, JOINT VENTURE & ASSOCIATE COMPANIES

Company Name ENA Hotel Holding Company Pvt. Ltd

Company Address 2nd floor, H. Aage, Bodu thakurufaanu Magu, Male', Maldives

Ownership Nature Joint Venture

% Of Mtdc Ownership 20%

Company Name Global Resorts and Development Maldives Pvt Ltd,

Company Address H.Thuniya, Boduthakurufaanu Magu, Male', Maldives

Ownership Nature Joint Venture

% Of Mtdc Ownership 15%

ABOUT MTDC

VISION

MTDC envisions becoming the most efficient Public Limited Company in the Maldives, by leveraging its core competencies and financial strength to achieve the expectations of shareholders and stakeholders to enhance the macro and micro economic potentials of the tourism industry.

MISSION

MTDC's mission is to source diverse investments and efficiently deploy its resources to ensure that the investment yields the highest returns, which will maximise the wealth of its shareholders. Today, MTDC is actively engaged in the tourism industry. It is engaged in developing resort islands and aspires to turn the green islands into green resorts that would invite foreigners to relax, enjoy, and create lasting memories

CORE PURPOSE

The Core Values of MTDC which are vehemently held on by all staff and executives alike, which form the foundation on which the company conducts its business, are:

- Always Protecting the interest of shareholders
- Being open minded and transparent
- Challenging the status-
- Caring, respecting, and recognizing individual
- Being candid as a way of

CORE VALUES

The Core Values of MTDC which are vehemently held on by all staff and executives alike, which form the foundation on which the company conducts its business, are:

- Always Protecting the interest of shareholders
- Being open minded and transparent
- Challenging the status-quo
- · Caring, respecting, and recognizing individual ability
- · Being candid as a way of life

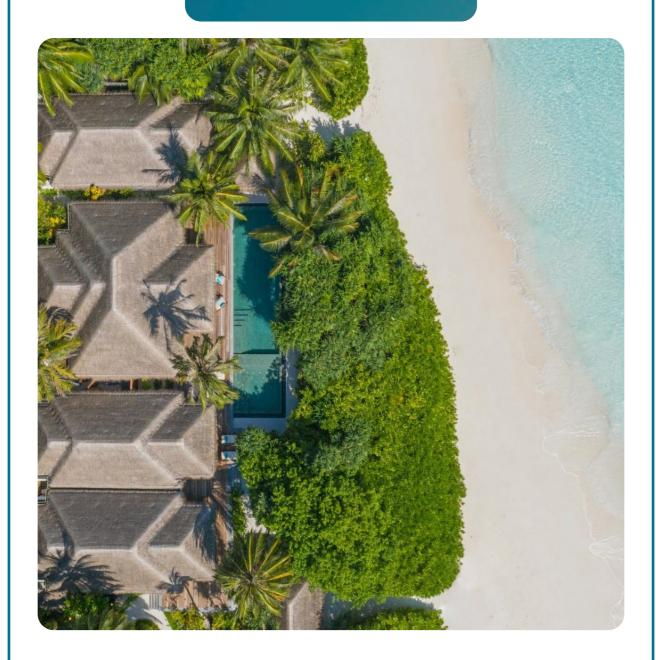
BUSINESS PRINCIPLES AND STRATEGIES

- · Create an above market average dividend yield for shareholders to allow them to access the direct benefit of tourism quickly.
- Ensure that dividend policy and plans are sustainable in the long term while allowing for gradual
- · Build the organization around principles of getting the benefits of centralized knowledge flow and the efficiencies of decentralized operations.
- · Monitor the market forces effectively to grasp changes in the market beforehand to create competitive advantages.
- · Strategize business and asset development to diversify the risks related to the business.
- Diversify into horizontal unrelated markets to shelter the Company from any potential disasters in the industry.
- · Diversify horizontally and vertically into related industries to attain higher efficiencies and reduce the cost of operation of core business.
- · Create and sustain a knowledge-based workforce with an innovation inductive environment to attain higher efficiencies.
- · Challenge the norms of the industry to attain higher benefit both economically and socially.
- · Always strive to attain the highest ethical standards in governance of the Company.
- · Conform to the Corporate Governance Code of CMDA and listing rules and other relevant laws and regulations of Maldives.

HIGHLIGHTS OF MAJOR BUSINESS ACTIVITIES

STATUS OF ONGOING RESORT DEVELOPMENT PROJECTS AS OF 31ST MARCH 2025


KIHAVAH HURAVALHI



LOCATION: Baa Atoll DEVELOPMENT MODE: Sublease model DETAILS: 5-star deluxe

STATUS: Under Operation from December 2010 onwards as Anantara Kihavah Villas

MAGUDHUVAA – AYADA MALDIVES




LOCATION: Gaafu Dhaalu Atoll DEVELOPMENT MODE: Sublease model DETAILS: 5-star

STATUS: Under Operation from November 2011 onwards as Ayada Maldives

First Quarter Report 2025 7 First Quarter Report 2025 8

NAAGOASHI



LOCATION: Haa Dhaalu Atoll **DEVELOPMENT MODE: JV model DETAILS:** 5-star

STATUS: Under development, 40% complete

EMPLOYMENT DATA

Number of Staff: 22 Employees

BOARD RELATED DETAILS

Four board meetings were held during the 1st Quarter of 2025 and the Board of Directors discussed and resolved strategic issues of the company related to it.

• Issues related to MTDC sublease islands.

• Business issues as well as issues related to MTDC properties.

- Discussion on ongoing project

SHARE TRADING HISTORY

MARKET HIGHLIGHTS

- Highest Traded Price MVR 19.5
- Lowest Traded Price MVR 13
- Market Capitalization MVR 340.873.540
- Weighted Average Traded price MVR 14.91
- Price Earnings Ratio (times) 150.31
- Last traded Price MVR 18.5
- Dividend yield 4 %
- Number of trades under the statistics 41
- Volume of trades under the statistics 1710
- Value of trades under the statistics 25491.96
- Last Traded Date: 10th March 2025

CORPORATE GOVERNANCE COMPLIANCE

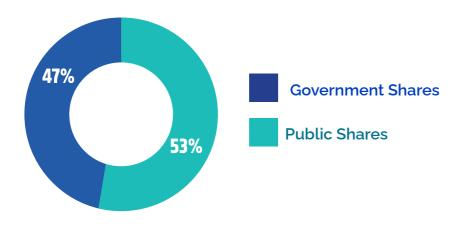
MTDC strives to adhere to the highest principles of Corporate Governance Code of the CMDA by establishing standards and systems that promote transparency, accountability, integrity, and fairness at all levels and in all spheres of its operations.

Relevant information on company business operations had been provided to shareholders on a timely basis via the media.

All fees and taxes have been paid to date to relevant authorities in compliance with the Companies Act as well as other relevant regulations and acts.

The 1st Quarter of 2025 is compiled with the relevant information to ensure that MTDC meets with the minimum quarterly reporting requirements / standards for public listed companies.

MTDC SHARE STRUCTURE



FINANCIAL HIGHLIGHTS

(All amounts in USD unless otherwise stated)

Name	31st March 2025 Q1 2025	31st December 2024 Q4 2024 (Restated)
Total revenue	1,300,204	1,295,588
Total expense	(453,753)	(375,187)
Net Profit (before tax)	257,979	1,026,595
Net Profit (after tax)	219,282	916,592
Earnings Per Share	0.01	0.03
Net Asset Per Share	2.45	2.43
Cash flow	(0.01)	(0.02)

Figures in brackets indicate deductions

STATEMENT OF COMPREHENSIVE INCOME

Unaudited Financial Statements For the Period ending

		Restated Audited
	Q1, 2025 31-Mar-25	Q4, 202 31-Dec-24
	US\$	US\$
Revenue	1,300,204	1,295,588
Cost of Operations	(544,541)	(431,417)
Gross Profit	755,663	864,172
Change in Fair Value of Investment Property	-	806,222
Gain or (Loss) on Lease Modification	6,232	-
Fair Value Gain on Payable to Government of Maldives	-	(305,210)
Administrative Expenses	(453,753)	(375,187)
Results from Operating Activities	308,143	989,996
Finance Income	46,585	47,480
Finance Costs	(96,748)	(10,882)
Net Finance Income / (Costs)	(50,164)	36,598
Profit / (Loss) Before Tax	257,979	1,026,595
Tax (Expense)/credit	(38,697)	(110,003)
Profit / (Loss) for the period	219,282	916,592

Note: The above figures are subject to audit. The provisional financial statements have been prepared based on the same accounting policies and methods applied for the year ended 31 December 2024.

STATEMENT OF FINANCIAL POSITION

Unaudited Financial Statements For the Period ending

		Audited
	As at	As at
Assets	31-Mar-25	31-Dec-24
Non-Current Assets	(US\$)	(US\$)
Property, Plant and Equipment	5,406,885.00	5,255,583.00
Investment Property	25,991,337.00	25,991,337.00
Right to use of Assets	33,421.00	44,563.00
Intangible Assets	6,502.00	7,216.00
Net Investment in Sub lease	51,540,368.00	51,715,843.00
Total Non-Current Assets	82,978,513.00	83,014,342.00
Current Assets		
Current portion of Net Investment in Sub lease	1,680,519.00	1,680,519.00
Other Receivables	388,609.00	47,443.00
Short-Term Investments	4,512,833.00	4,515,295.00
Cash and Cash Equivalents	1,360,024.00	610,270.00
Tax receivables	116,302.00	154,999.00
Total Current Assets	8,058,287.00	7,008,526.00
Total Assets	91,036,801.00	90,023,068.00

STATEMENT OF FINANCIAL POSITION

Continued

EQUITY AND LIABILITIES

_		• •
	4 I I	ıt\/
Ę	ıu	ILV

1 - 7		
Share Capital	26,183,719.00	26,183,719.00
Share Premium	607,415.00	607,415.00
Retained Earnings/ (Accumulated losses)	26,122,677.00	25,903,381.00
Total Equity	52,913,811.00	52,694,515.00
Non-Current Liabilities		
Lease Liability	23,390,936.00	22,895,600.00
Payables to Government of Maldives	6,459,945.00	6,380,133.00
Deferred Tax Liability	887,407.00	887,407.00
Total Non-Current Liabilities	30,738,288.00	30,163,140.00
Current Liabilities		
Payables to the Government	560,074.00	560,074.00
Current portion of Lease Liability	622,770.00	622,770.00
Trade and Other Payables	4,654,977.00	4,617,538.00
Bank Overdraft	1,546,881.00	1,365,031.00
Total Current Liabilities	7,384,702.00	7,165,413.00
Total Liabilities	38,122,990.00	37,328,553.00
Total Equity and Liabilities	91,036,801.00	90,023,068.00

Figures in brackets indicate deductions.

Note: The above figures are subject to audit. The provisional financial statements have been prepared based on the same accounting policies and methods applied for the year ended 31 December 2024.

Ahmed Niyaz Managing Director

21st May 2025

Ibrahim Latheef Cheif Financial Officer

Mr. Ibrahim Latheef Chairman of Audit and Risk Management Committee

STATEMENT OF CHANGES IN EQUITY

Unaudited Financial Statements For the Period ending

	Share Capital	Share Premium	Retained Earnings	Total
	(US\$)	(US\$)	(US\$)	(US\$)
As at 1st October 2024	26,183,719	607,415	24,986,803	51,777,937
Total Comprehensive Income for the Period			916,592	916,592
As at 31tst December 2024	26,183,719	607,415	25,903,395	52,694,529
As at 1st January 2025	26,183,719	607,415	25,903,395	52,694,529
Total Comprehensive Income for the Period			219,282	219,282
As at 31th March 2025	26,183,719	607,415	26,122,677	52,913,811

Figures in brackets indicate deductions.

Note: The above figures are subject to audit. The provisional financial statements have been prepared based on the same accounting policies and methods applied for the year ended 31 December 2024.

STATEMENT OF CASH FLOW

Unaudited Financial Statements For the Period ending

Unaudited Financial Statements For the Period end	ding	Audited
	31-Mar-2025	31-Dec-2024
	(US\$)	(US\$)
Cash Flows from Operating Activities		
Profit / (Loss) Before Tax	257,979	2,155,289
Adjustments for:		
Interest Income on Net Investment in Sub leases	(1,300,204)	(5,227,828)
Gain or (loss) on Lease Modification	6,232	
Interest Income on Short term Investments	(46,585)	(104,967)
Interest Income on Treasury Bills		(76,747)
Depreciation of Property Plant and Equipment	9,362	39,365
Amortization of Right of Use Assets	11,142	44,566
Amortization of Intangible Assets	715	1,653
Change in Fair Value of Investment Property		(820,702)
Interest on Lease Liabilities	543,613	2,135,002
Interest on Payable to the Government of Maldives	96,748	305,210
Loss on Disposal of Property, Plant and Equipment		14,481
Operating Loss Before Working Capital Changes	(420,997)	(1,534,405)
Changes in:		
Other Receivables	(341,165)	4,461
Trade and Other Payables	37,451	213,708
Cash Used in Operating Activities	(724,711)	(1,316,236)
Sub Lease Rent Received	1,877,236	4,322,969
Head Lease Rent Paid	(445,459)	(1,781,835)
Interest Paid	(16,462)	
Tax Paid		(304,994)
Net Cash From / (Used In) Operating Activities	690,605	919,905
Cash Flows from Investing Activities		
Acquisition of Property, Plant and Equipment	(160,664)	(1,224,787)
Acquisition of Intangible Assets		(8,700)
Interest received from Fixed Deposit	49,046	
Net Movement in Fixed Deposits	2,462	(272,423)
Net Cash (Used In) / From Investing Activities	(109,156)	(1,505,801)
Cash Flows from Financing Activities		
Dividend Paid during the Period	(13,544)	(864,794)
Settlement of Payables to the Government of Maldives		(221,825)
Net Cash Used in Financing Activities	(13,544)	(1,086,620)
Net Increase in Cash and Cash Equivalents	567,905	(1,672,516)
Cash and Cash Equivalents at the Beginning of the period	(754,761)	917,754
Cash and Cash Equivalents at the End of the Period	(186,857)	(754,761)

Figures in brackets indicate deductions.

Note: The above figures are subject to audit. The provisional financial statements have been prepared based on the same accounting policies and methods applied for the year ended 31 December 2024.